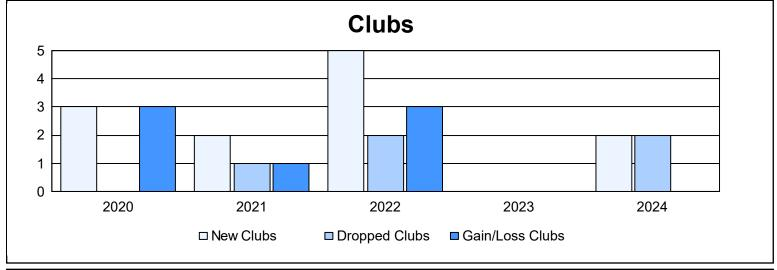
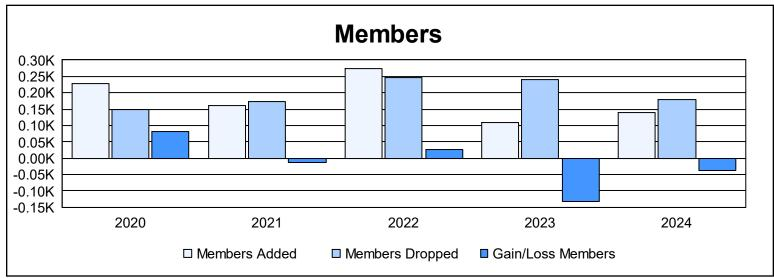
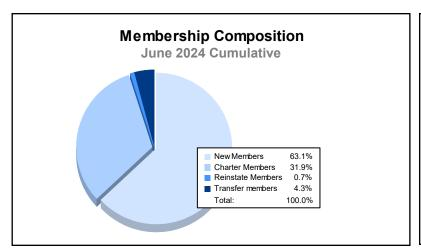
District J 1

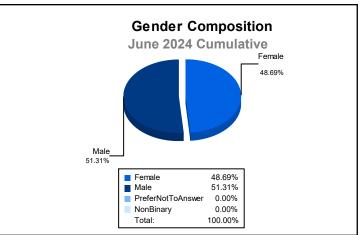
As of June 2024 Cumulative

Year	New Clubs	Dropped Clubs	Gain/ Loss Clubs	New Members	Charter Members	Reinstate Members	Transfer Members	Total Member Added	Total Members Dropped	Gain/ Loss Members
2019-2020	3	0	3	141	67	1	20	229	148	81
2020-2021	2	1	1	109	35	7	11	162	174	-12
2021-2022	5	2	3	106	147	3	17	273	245	28
2022-2023	0	0	0	88	12	6	3	109	240	-131
2023-2024	2	2	0	89	45	1	6	141	178	-37
Average	2	1	1	107	61	4	11	183	197	-14









MBR0065 Page 2 of 2 8/14/2024 5:24:50PM